



Traction Chains

#### pewag servo RS

#### Sporty, thrilling, and durable.

pewag servo was developed for vehicles with high powered engines and offers the comfort of stationary mounting with reliability under all conditions. Due to its tight chain mesh in material thickness 3.2 mm pewag servo allows for perfect grip and a long life span. The patented servo-technology is used in the automatic tightening elements, which guarantee an even more exact chain tension.

· Always pre-fit chains before use





### pewag brenta-c 4x4

#### Simply strong and reliable.

pewag brenta-c 4x4 has been proven worldwide a thousand times over. This top-seller has everything that a first class chain needs. The square links with a material thickness of 4.5 mm are suited for the hardest requirements and resist even the most adverse conditions. The heavy-duty hook on the inside allows for easy and fast mounting of the chain. From the city, to the mountains, Brenta chains truly are a link above the rest. • Always pre-fit chains before use





26



Tire sizing on page 8-11.



Tire sizing on page 23.





pewag CL

+34 986 288118 Servicio de Att. al Cliente

**Traction Chains** 



Tire sizing on page 23.



### The standard chain for medium-weight.

The proven and popular pewag CL is the standard chain for medium-weight utility vehicle use. The light weight of the chain allows it to be mounted easily on the vehicle, nevertheless providing perfect traction. Made using our brilliant 7mm square link titanium alloy steel for lasting wear. CL chains perform at their peak on or off-road, suitable for any application and maintaining a low profile.

Always pre-fit chains before use

#### TITANGrip<sup>®</sup>



Cross chain replacements and spare parts are available

### pewag Asv

### Strength for heavy-duty vehicle use.

The ASV pattern chain has been engineered to stand up to the most severe conditions where traction is a must. This design provides exceptional lateral and braking traction. Our ASV chains are widely used and depended upon for military and emergency vehicles alike on or off-road. Easy mounting combined with hassle free traction when you need it. · Always pre-fit chains before use



ASV chain profile

#### Available in: 7mm & 8.2mm



Tire sizing on page 23.







**Traction Chains** 

### pewag square link ladder

#### The standard of quality; pewag square link.

Available in: **5.6mm, 7mm, 8.2mm, 10mm, & 12mm** Double-spacing built on request, call for details!

> pewag Square Link: E2201 to E2229 Tire sizing on page 12-20

pewag Square Link: E2233 to E2273 Tire sizing on page 20-22



pewag nickel manganese alloy square link tire chains wear over four times longer than conventional twist link tire chains while giving you 32% more traction. The ladder style is a tested true design, combined with award winning pewag performance to guarantee results. Our ladder style chain features both a cam (SC) or non-cam (S) side chain for every driver preference. • Always pre-fit chains before use



pewag LT & HT Square Link: E4211 to E4273 Tire sizing on page 12-22





+34 986 288118 Servicio de Att. al Cliente

pewag

**Traction Chains** 

## pewag tite-n-lite

### Light-weight with maximum traction.



Here is our lightweight alternative pattern chain for trucks with limited clearance that need the most traction. Made using our brilliant 5.6mm titanium alloy square link chain that lasts four times longer than conventional twist link tire chain. If clearance is an issue don't let traction be your sacrifice. Tite-N-Lite will give that performance you need every time. • Always pre-fit chains before use

Tire Size	Singles	Duals	Cross Chain
11-22.5	TNL 2245SC	TNL4245SC	TNL6251
295/75-22.5	TNL 2245SC	TNL4245SC	TNL6251
285/75-24.5	TNL 2245SC	TNL4245SC	TNL6251
10.00x20	TNL 2245SC	TNL4245SC	TNL6251
10.00/90-20	<b>TNL 2245SC</b>	TNL4245SC	TNL6251
275/80-24.5	TNL 2245SC	TNL4245SC	TNL6251
10.00x22	<b>TNL 2249SC</b>	TNL4249SC	TNL6253
11x24.5	TNL 2249SC	TNL4249SC	TNL6253
285/80-24.5	<b>TNL 2249SC</b>	TNL4249SC	TNL6253
11.00x20	TNL 2249SC	TNL4249SC	TNL6253
12x22.5	<b>TNL 2249SC</b>	TNL4249SC	TNL6253
315/80-22.5	TNL 2249SC	TNL4249SC	TNL6253

### pewag mud service

Tire sizing on page 12-22.



### Extra heavy duty traction for deep mud.

Oversized cross chain, combined with heavier side chain, deliver the off-road traction in that deep mud. Made only from pewag premium alloy square link for extended wear and strength, it's quality you can trust, and rely on every time. • Always pre-fit chains before use

We will build a chain for ANY mud application.



Available in duals



Optional tightener

29

Polígono Indutrial O Rebullón s/n. 36416 - Mos - España - rodavigo@rodavigo.com



Available in: 8.2mm, 10mm, & 12mm +34 986 288118 Servicio de Att. al Cliente

pewag

**Traction Chains** 

### pewag OTR & tractor

#### For Plows, Scrapers, Loaders, Graders, Backhoes, & Tractors.

We manufacture and assemble chains for any application with trusted traction for snow removal and agriculture machinery. All made from pewag nickel manganese alloy square link; guaranteed to last longer and outperform conventional twist link. Also, can be reversed for extended life of your chain. Always pre-fit chains before use

Tire sizing on page 24-25.



Special order available with swivel & 5858SP hook shown here

Tire sizing on page 24-25.



Double-spaced (2-link)



## Strength for your equipment.

Finally a reliable, lasting traction solution for skid steer equipment. Built pewag tough using our 8.2mm cross chain in a 2 and 4 link spacing design for chains that stay on top of your lugs, and on the road. Whether it's plowing snow 24 hours a day, or getting materials around that muddy job site; pewag SSE 8.2mm chains take you where you need to go. Always pre-fit chains before use

Tire Size	Stock No.	Description
10x16.5	SSE10165-4	4 Link Spacing
12x16.5	SSE12165-4	4 Link Spacing
14x17.5	SSE14175-4	4 Link Spacing
31x12-16.5	SSE3112165-4	4 Link Spacing
10x16.5	SSE10165-2	2 Link Spacing
12x16.5	SSE12165-2	2 Link Spacing
14x17.5	SSE14175-2	2 Link Spacing
31x12-16.5	SSE3112165-2	2 Link Spacing









**Traction Chains** 

# pewag KST starstud

#### Light Truck tire sizing on page 12-19.



7mm KST



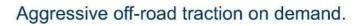
8mm KST



NEW starstud Design



(8250-N) 8mm Lever



pewag's revolutionary NEW 8-sided starstud design is proven to outlast and outperform the competition. Breaking the mold of conventional round studs; pewag's 8-sided starstud allows for a deeper hardening on each individual piece. The KST is engineered for the most aggressive off-road applications, ideally forestry, oil fields, and ice road trucking. Light truck applications are now available.

· Always pre-fit chains before use

### 7mm

Tire Size	Singles	Duals	Cross Chain
10.00-20; 11-22.5; 275/80-22.5	KST2247	KST4247	KST6253
10.00-22; 295/80-22.5; 11-24.5	KST2249	KST4249	KST6253
315/80-22.5; 12-24.5	KST2255	KST4255	KST6266

#### Available in: Cam(SC) & Non-Cam(S) Singles & Duals

#### 8mm

Tire Size	Singles	Duals	Cross Chain
10.00-20; 11-22.5; 275/80-22.5	KST2247 8mm	KST4247 8mm	KST6253 8mm
10.00-22; 295/80-22.5; 11-24.5	KST2249 8mm	KST4249 8mm	KST6253 8mm
315/80-22.5; 12-24.5	KST2255 8mm	KST4255 8mm	KST6253 8mm
365/80-22.5; 385/65-22.5	KST3255 8mm*	N/A	KST7213 8mm
365/80-20; 445/65-22.5	KST3261 8mm**	N/A	KST7214 8mm
395/85-20; 425/65-22.5	KST3271 8mm**	N/A	KST7215 8mm

\*\* Available in Non-Cam Double-Spaced (DS)

#### Levers

Lever Kit Stock No.	Application	Lever	Shackle	<b>Retaining Link</b>
8250-KST	7mm KST Lever Kit	35260	34938	57912
8250-N	8mm KST Lever Kit	31425		57912



(8250-KST) 7mm Lever



+34 986 288118 Servicio de Att. al Cliente

pewag

**Traction Chains** 

### pewag universal

#### The chain for high traction demands.

The reinforced version of the popular universal chain now comes with welded wear bars added to the 3-Link design, providing wear resistance and durability that is unmatched. The addition of these wear bars, made of pewag strengthened steel, significantly increase grip, stability, and life span of these chains. The universal chain mesh design provides great wear resistance and smoother riding.

· Always pre-fit chains before use



**TITAN**Grip<sup>®</sup>









pewag



**Traction Chains** 

## pewag erzberg<sup>ED</sup>

### Special chain for high traction demands.

pewag erzberg features a densely meshed net-style chain in a robust welded ring version. This design offers improved grip matched with tire protecting properties. The forged closing hooks reduce noise and ensure quiet running in operation. All around very reliable chain which is easy to handle and can withstand the harshest conditions. • Always pre-fit chains before use



Tire sizing on page 34.







Traction Chains



### pewag sizing chart & extension felds

### Universal ED sizing chart

Tire Size	Stock No. 8.2mm	Weight	Stock No. 10mm	Weight	Stock No. 12mm	Weight
12.00-20	69162	174 lbs	areas The	<u></u>	1.22	<u></u>
12.5-20	4143	154 lbs				
13.00-20	3999	190 lbs	interior.			
13.00-24; 13.00-25	69120	188 lbs				
14.00-20	69163	209 lbs	and a		-	
14.00-24; 385/95-24; 385/95-25	69121	235 lbs	69156*	418 lbs	-	
14.5-20; 400/80-24	69164	170 lbs			(1999)	
15.5-25		-	69157	360 lbs		
16-20; 400/70-20; 405/70-20	73370	204 lbs	122	222	17222	1.2227
16.00-24; 16.00-25; 19.5L-24; 445/95-25			69119	451 lbs	03481	550 lbs
16.00-20; 17.5-25; 445/80-25	69122	229 lbs	69158	396 lbs	69160	503 lbs
18.00-24; 18.00-25; 505/95-25			69124	511 lbs		
20.5-25; 525/80-25		-	69123	453 lbs	69112	604 lbs
23.5-25; 23.1-26; 605/80-25; 600/70-30			69125*	525 lbs	69149	640 lbs
26.5-25; 685/80-25	1005	1000	69159	571 lbs	69150	744 lbs
29.5-25					69161	889 lbs
365/85-20	45657	190 lbs		<u></u>		
395/85-20			14122	342 lbs		
445/65-22.5	60197	187 lbs			1.000	-
625/70-25; 650/65-25					84849	686 lbs

\* Extension felds included with chains

Please contact our knowledgeable staff for additional sizes

### Erzberg ED sizing chart


Tire Size	Stock No. 8.2mm	Weight	Stock No. 10mm	Weight	Stock No. 12mm	Weight
13.00-24	85713	405 lbs	5003		10000	
14.00-24			69141	595 lbs		
16.00-20; 17.5-25	2221		93087	659 lbs	<u>91/12</u> 0	
18.00-25			69128	855 lbs		
20.5-25			95122	775 lbs	69143	990 lbs
23.5-25			AUSTRIA	972 lbs	69144	1,091 lbs
26.5-25	(1775)		69142	1,047 lbs	69145	1.240 lbs
29.5-25					AUSTRIA	1,689 lbs

Please contact our knowledgeable staff for additional sizes

### Universal & Erzberg "Extension Felds" With Wear Bars Made in 8.2mm, 10mm, and 12mm



Universal ED



Erzberg ED







**Traction Chains** 

## pewag heavy equipment tire data

### Universal, Erzberg, OTR & Tractor Sizing Information



Goodyear 20.5R25 GP-2B G3 Dia: 58.1" = Cir: 182.53" x Width: 20.9" = 3815 sq in.



Today's equipment tires can vary greatly in physical size making it important to know your tire BRAND, MODEL, and the E, G, or L number when ordering equipment chains.

The Goodyear OTR tires shown to the left are a graphic example of this variation in physical size - Both are cataloged as 20.5R25 tires - yet there is a 17% difference in the physical size of the tires when fitting a tire chain such as the pewag Universal & Erzberg chains. There is a 5.7" difference in the diameter of the 2 tires which directly effects the length of the chain needed to connect around the tire by 17.9".

How is this calculated?

Diameters are translated into circumference by multiplying: diameter x 3.1416 x width = tread area to be covered by the tire chain. In

the example to the left, this calculation yields results of 3815 vs. 4549 sq inches; a 17% variation.

pewag Universal & Erzberg chains are designed to fit up to L3 tires - (that have NOT been capped). For capped L4 tires and L5 tires - pewag makes "Extension Felds " which can easily be added to the chains to increase the length of the chain for these type tires. The use of extension felds ensures the best possible fit on the larger OTR tires and should be anticipated when ordering any tire chains for use on OTR tires.

Goodyear 20.5R25 RT-5C L5

pewag will custom build chains for ANY tire size. Our experienced chain Dia: 63.8" = Cir: 200.4" x Width: 22.7" = 4549 sq in. builders are standing by to fulfill your request.

	·		Tire Size: _ Tire Manufacture/Brand: _		
Fax:			Tread Profile:	□ L2	🗆 L3
				🗌 L4	🗌 L5
	Chain Type:	Pattern	Ladder		
			Single Space	Double S	pace
	Chain Size:	🗌 8.2mm	🗌 10mm	🗌 12mm	
	Nu	mber of Pairs Needed:	<b></b>		
Do you have a question Call our friendly, knowled We're here to help.	20 APR 6. 000	Tread Width (A):			
California (800) 445-2895	Ω	Sidewall Height (B):	<u> </u>		$\mathcal{I}$
Illinois (800) 526-3924		Diameter (C):	l <u></u>		





**Traction Chains** 

Meets all state requirements incl Colorado D.O.T.

Tire sizing on page 8-11

Ladder Cables



GREAT for your car, truck, van, SUV, or big rig.



Heavy Truck Cable: 2033C to 3071C



Glacier HT Dual Cables: 4039-4049 Tire sizing on page 20-22



Available in dual

- •Case hardened steel rollers on cable cross members •Meets SAE Type "S" (limited clearance) for passenger cars
- •Suitable for front and rear wheel drive vehicles
- Adjusters recommended, sold separately
- •Meets all state requirements for cable traction devices
- Heavy duty lever fastener for easy mounting
- •Light weight and easy to install
- ·Always pre-fit chains before use



Nylon carry bag



**Optional tightener** 



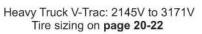
+34 986 288118 Servicio de Att. al Cliente

V-Trac Cables


Smoother ride, with great lateral traction.



Traction Chains







- ·Diagonal pattern design for smoother ride
- ·Can be installed without moving vehicle
- •Case hardened steel rollers on cable cross members
- •Meets SAE Type "S" (limited clearance) for passenger cars •Suitable for front and rear wheel drive vehicles
- Meets all state requirements for cable traction devices
- ·Light weight and easy to install ·Always pre-fit chains before use







Nylon carry bag





Traction Chains

👌 Twist Link

Durable traction, light weight, and economical.

GREAT for your car, light truck, van, SUV, or big rig.

HD: Also available with Heavy Duty cross chain, and side chain.





Heavy Truck Twist: H2233 to H2273 Tire sizing on page 20-22



Glacier LT & HT Dual Twist: H4209-H4273 Tire sizing on page 12-22



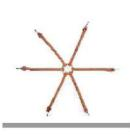
Available in dual

Tough, durable carbon steel twist link cross chain
Meets SAE Type "S" (limited clearance) for passenger cars
Adjusters recommended. Sold separately
Heavy duty lever fastener for easy mounting
Light weight and easy to install

•Always pre-fit chains before use



Close-up of link



Optional tightener




+34 986 288118 Servicio de Att. al Cliente

Alloy Square Link



Traction Chains







Available in dual

 Alloy steel square link cross chain •Meets SAE Type "S" (limited clearance) for passenger cars ·Excellent grip for snowy, icy roads •Made with cam (SC) or non-cam (S) locking side chain

- More traction than conventional twist link
- ·Always pre-fit chains before use



**Optional tightener** 



Close-up of link





Traction Chains



Perfect for off-road use on light or heavy truck
Proven traction on icy, un-even, and muddy terrain
Made with cam (SC) or non-cam (S) locking side chain
Heavy duty lever fastener for easy mounting
Ask about sizing for some heavy equipment
Always pre-fit chains before use

Glacier LT & HT Dual V-Bar: H4819-H4851



Available in dual



Tire Size	Singles	Duals	Cross Chain
10.00-20; 11-22.5; 275/80-22.5	GST2247 7mm	GST4247 7mm	GST6253 7mm
10.00-22; 295/80-22.5; 11-24.5	GST2249 7mm	GST4249 7mm	GST6253 7mm
10.00-20; 11-22.5; 275/80-22.5	GST2247 8mm	GST4247 8mm	KST6253 8mm
10.00-22; 295/80-22.5; 11-24.5	GST2249 8mm	GST4249 8mm	KST6253 8mm



**Optional tightener** 



Close-up of V-Bar







**Traction Chains** 



### Designed for Plows, Scrapers, Loaders, Graders, and Backhoes.

Glacier OTR equipment chains are available in these options: • Standard twist link • Alloy square link • Double link spacing

Tire sizing on page 24-25.



#### Square link single-spaced



Twist link single-spaced

## Square Link Duo

#### Square link "H" pattern chains.

- 8mm alloy square link steel construction for superior wear and reliable traction
- Designed for use on farm and agricultural elements
- •H pattern section keeps the chain on top of the tread
- Cross chain replacements are available



Tire sizing on page 24-25.



Square Link Duo





**Traction Chains** 



**Ring Skidder** 

Hardened 9/16", 5/8" & 3/4" alloy construction with fixed ring design.

Tire Size	Stock No.	Chain Size	Weight
18.4-26; 16.9-30	GRS001-14	9/16 (14mm)	625 lbs
23.1-26; 18.4-34	GRS002-16	5/8 (16mm)	749 lbs
24.5-32	GRS003-16	5/8 (16mm)	865 lbs
28L-26	GRS004-16	5/8 (16mm)	743 lbs
30.5-32	GRS005-16	5/8 (16mm)	766 lbs
30.5-32	GRS005-19	3/4 (19mm)	1180 lbs
35.5-32	GRS006-16	5/8 (16mm)	807 lbs
35.5-32	GRS006-19	3/4 (19mm)	1250 lbs





## 🐧 Net Skidder

Studded alloy 5/8" & 3/4" double diamond pattern for maximum traction.

Tire Size	Stock No.	Chain Size	Weight
18.4-26; 16.9-30	GDDS001-16	5/8 (16mm)	814 lbs
23.1-26; 18.4-34	GDDS002-16	5/8 (16mm)	916 lbs
24.5-32	GDDS003-16	5/8 (16mm)	968 lbs
28L-26	GDDS004-16	5/8 (16mm)	975 lbs
30.5-32	GDDS005-16	5/8 (16mm)	1130 lbs
30.5-32	GDDS005-19	3/4 (19mm)	1546 lbs
35.5-32	GDDS006-19	3/4 (19mm)	1650 lbs







+34 986 288118 Servicio de Att. al Cliente



Traction Chains



#### Premium pattern traction with aggressive studded links.

• Diamond pattern for lateral grip traversing hills • Smoother ride vs. ladder chain at any speed



Stock no.	Tire Size			Weight
ATV605H	22x11-8	22x10-9	22x11-9	27 lbs
	22x10-10	22x11-10	23x8-10	
	23x10-10	23x8-11	24x9-11	
	24x10-11	205/80-12	23x10-12	
	23x10.5-12	24x9-12		
ATV610H	24x11-8	25x11-8	24x11-9	29 lbs
	24x13-9	25x12-9	25x13-9	
	24x11-10	24x11.5-10	25x10-10	
	25x11-10	25x12-10	25x10-12	
	26x8-12	26x9-12	26x9.5-12	
	270/60-12	26x8-14	26x9-14	
ATV615H	25x11-12	25x13.5-12	26x10-12	30 lbs
	26x10.5-12	26x11-12	26x12-12	
	27x9-12	27x10-12	27x11-12	
	27x12-12	26x10-14	26x11-14	
	26x12-14	27x9-14	27x10-14	
	27x11-14	27x12-14		

## ATV V-Bar Ladder

#### Double spaced and V-Bar reinforced for any off-road terrain.



•Great for hunting, trail riding, or getting around on the farm •Never worry about river beds, hill climbs, or open range

Stock no.	Tire Size			Weight
ATV610	20x8-11	22x8-11		26 lbs
ATV611	23x8-11	24x8-11	26x8-12	29 lbs
	23x5.5-14	23x8.5-14		
ATV612	25x8-10	25x8-11	25x8-12	33 lbs
ATV615	22x11-8	22x12-9	22x10-10	28 lbs
	22x11-10	23x10-10		
ATV618	24x11-9	24x11-10	24x9-11	39 lbs
	24x8-12	25x10-12		
ATV620	24x13-9	25x12-9	25x13-9	37 lbs
	25x13.5-9	24x12-10	25x11-10	
	25x12-10	25x11-12	26x11-12	





**Traction Chains** 

**Mud Service** 

Extra heavy duty chain design.

Tire sizing on page 12-22.



hains

·ldeal for use in deep mud ·Larger side chain for durability •Oversize cross chain for more traction ·Always pre-fit chains before use



**Optional tightener** 



## **Emergency** Chains



6085V / 6088V

·Ideal for emergency and short use situations •Twist link cross chain case hardened construction •EASY-ON, EASY-OFF installation

•Requires wheel rims with holes, or slots for mounting •NOT to be used as a permanent traction device



#### 6086V (V-Bar)

Stock No.	Trade Size	Application	Description	Rim Size	Packaging	Weight
6081	4/0	Light Truck	Chain Fastener, 1 Cross Chain	15" - 18"	1 pair	2 lbs
6083	6/0	Heavy Truck	Chain Fastener, 1 Cross Chain	19.5" - 24.5"	1 pair	3 lbs
6085V	7/0	Heavy Truck	Chain Fastener, 2 V-bar Cross Chains	19.5" - 24.5"	1 pair	13 lbs
6086V	6/0	Heavy Truck	Web Strap Fastener, 2 V-bar Cross Chains	19.5"	1 pair	8 lbs
6087	4/0	Light Truck	Web Strap Fastener, 2 Cross Chains	15" - 18"	1 pair	3 lbs
6088V	7/0	Heavy Truck	Chain Fastener, 2 V-bar Cross Chains	Wide Base Tire	1 pair	15 lbs

6081 / 6083